
Station RP1 at Wet Season



Station RP2 at Wet Season



Station RP4 at Wet Season




Station RP3 at Wet Season



REPRESENTATIVE PHOTOS MONITORING STATIONS AT EASTERN TRIBUTARY (1 OF 4)

APPENDIX D2.1

Station PW1 at Wet Season



Station PW2 at Wet Season



Station PW3 at Wet Season



REPRESENTATIVE PHOTOS OF MONITORING STATIONS AT EASTERN TRIBUTARY (2 OF 4)

Station RP1 at Dry Season



Station RP3 at Dry Season



Station RP2 at Dry Season



Station RP4 at Dry Season



REPRESENTATIVE PHOTOS OF MONITORING STATIONS AT EASTERN TRIBUTARY (3 OF 4)

APPENDIX D2.3

Station PW1 at Dry Season



Station PW2 at Dry Season




Station PW3 at Dry Season



REPRESENTATIVE PHOTOS OF MONITORING STATIONS AT EASTERN TRIBUTARY (4 OF 4)

Station PW4 at Wet Season



Station PW5 at Wet Season




Station PW6 at Wet Season



Station PW4 at Dry Season



Station PW5 at Dry Season



Station PW6 at Dry Season



REPRESENTATIVE PHOTOS OF MONITORING STATIONS AT WESTERN TRIBUTARY (2 OF 2)